APPENDIX A

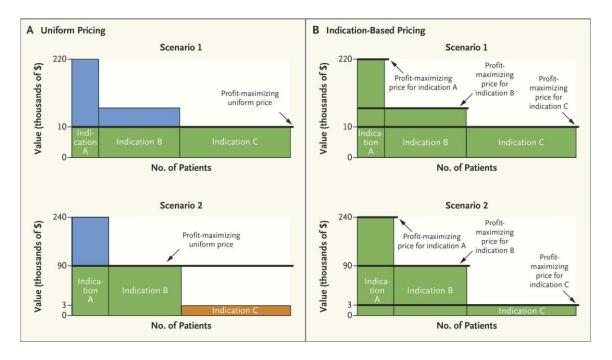
This table lists the formal definition of different biomarker types as defined by the FDA-NIH Biomarker Working group (2016)

Biomarker type	Official definition	Exa	amples
Diagnostic Biomarker	A biomarker used to detect or confirm pres- ence of a disease or condition of interest or to identify individuals with a subtype of the disease.	1) 2)	Sweat chloride may be used as a diagnostic biomarker to confirm cystic fibrosis (Farrell et al. 2008). Glomerular filtration rate (GFR) may be used as a diagnostic biomarker to identify patients with chronic kidney disease (National Kidney Foundation 2002).
Monitoring Biomarker	A biomarker measured serially for assessing status of a disease or medical condition or for evidence of exposure to (or effect of) a medical product or an environmental agent.	1) 2)	HIV-RNA may be used as a monitoring biomarker to measure and guide treatment with antiretroviral thera- py (ART) (AIDSinfo 2007). Serial measurements of symphysis-fundal height dur-
Pharmacodynamic /	A biomarker used to show that a biological	1)	ing pregnancy can be used during antenatal screening to detect fetal growth disturbances (Papageorghiou et al. 2016). Circulating B lymphocytes may be used as a pharma-
Response Biomarker	response has occurred in an individual who has been exposed to a medical product or an environmental agent.	1)	codynamic/response biomarker when evaluating pa- tients with systemic lupus erythematosus to assess re- sponse to a B-lymphocyte stimulator inhibitor (Stohl and Hilbert 2012).
		2)	Urinary level of glycosaminoglycans may be used as a pharmacodynamic/response biomarker when evaluat- ing the effect of enzyme replacement therapy for pa- tients with mucopolysaccharidosis type 1 (Jameson et al. 2016).
Predictive Biomarker	A biomarker used to identify individuals who are more likely than similar individuals without the biomarker to experience a fa- vorable or unfavorable effect from exposure to a medical product or an environmental agent.	1)	Certain cystic fibrosis transmembrane conductance regulator (CFTR) mutations may be used as predictive biomarkers in clinical trials evaluating treatment for cystic fibrosis, to select patients more likely to respond to particular treatments (Davies et al. 2013).
		2)	Human leukocyte antigen allele (HLA)–B*5701 geno- type may be used as a predictive biomarker to evaluate human immunodeficiency virus (HIV) patients before abacavir treatment, to identify patients at risk for se- vere skin reactions (AIDSinfo 2007).
Prognostic Biomarker	A biomarker used to identify likelihood of a clinical event, disease recurrence or progression in patients who have the disease or medical condition of interest.	1)	Breast Cancer genes 1 and 2 (BRCA1/2) mutations may be used as prognostic biomarkers when evaluating women with breast cancer, to assess the likelihood of a second breast cancer (Basu et al. 2015).
		2)	Gleason score may be used as a prognostic biomarker when evaluating patients with prostate cancer to assess the likelihood of cancer progression (Epstein et al. 2016; Gordetsky and Epstein 2016).
Safety Biomarker	A biomarker measured before or after an exposure to a medical product or an envi- ronmental agent to indicate the likelihood, presence, or extent of toxicity as an adverse	1)	Hepatic aminotransferases and bilirubin may be used as safety biomarkers when evaluating potential hepato- toxicity (Senior 2014).
	effect.	2)	Serum creatinine may be used as a safety biomarker

			when evaluating patients on drugs that affect kidney function to monitor for nephrotoxicity (Wasung et al. 2015).
Susceptibility / Risk Biomarker:	A biomarker that indicates the potential for developing a disease or medical condition in an individual who does not currently have clinically apparent disease or the medical condition.	1)	Factor V Leiden may be used as a susceptibility/risk biomarker to identify individuals with a predisposition to develop deep vein thrombosis (DVT) (Kujovich 2011).
		2)	Infection with certain human papillomavirus (HPV) subtypes may be used as a susceptibility/risk bi- omarker to identify individuals with a predisposition to develop cervical cancer (Khan et al. 2005; Schiffman et al. 2011).

Note: Some examples of biomarkers cited in this appendix may be applicable for more than one type of biomarker. For example, in some cases, predictive biomarkers used to identify individuals who are more likely to experience a favorable effect from a drug can also be used as diagnostic biomarkers in the initial detection or confirmation of the disease (e.g. CFTR mutations in Cystic Fibrosis).

APPENDIX B



Effects of uniform pricing versus indication-based pricing.

From Chandra, A. and Garthwaite, C. "The Economics of Indication-Based Drug Pricing." New England Journal of Medicine, 377(2), pp.103-106. Copyright © (2017) Massachusetts Medical Society. Reprinted with permission. http://www.nejm.org/doi/full/10.1056/NEJMp1705035

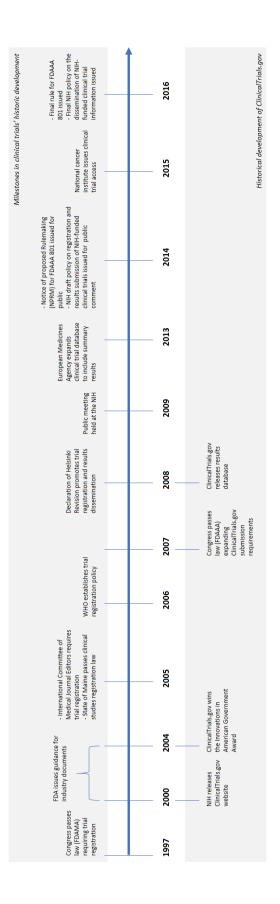
In Panel A, the upper graph represents a uniform-pricing context in which patients with indication A receive the most benefit and those with indication C receive the least. The population with indication C is large, and the value of treatment to this group is close to the value for indication B. As a result, the manufacturer's profit-maximizing price allows all patients to obtain the drug. At this price, the manufacturer earns profits, represented by the green area. However, the firm faces a trade-off. By setting the price in this way, the manufacturer forgoes profits that could be earned by charging higher prices to patients with indications A and B. These forgone profits, represented by the blue areas, are captured by these patients as consumer surplus — the value difference between the most consumers are willing to pay and what they actually pay.

The lower graph in Panel A shows a different scenario, in which the product's valuation for patients with indication C is very low. In this case, it's a better trade-off for the manufacturer to set a high price, at which it knows the payer will allow only patients with indications A and B to obtain the drug. The manufacturer accepts the loss of sales to patients with indication C in exchange for higher profits earned from patients with indications A and B. Comparing these graphs, we see that when the valuation of the product for indication C is relatively low, manufacturers set a higher uniform price, the payer curtails sales to patients with indications A and B obtain less consumer surplus than they did in the first scenario.

Panel B of the graph represents the same set scenarios with respect to the distribution of patients and valuations but allows for indication-based pricing by the manufacturer. The scenario presented is an ex-

treme example in which a monopoly provider is able to set the price exactly at the willingness to pay of the consumer population and thus capture all of the surplus. For scenario 1, the same sets of patients are served but the manufacturer is now able to capture all of the surplus. Scenario 2 represents an output expanding scenario where the manufacturer now finds it profitable to sell to patients with indication C, while also raising the price on the indication A patients that receive the most value from the drug. In total, the introduction of indication-based pricing is shown to weakly increase prices, profits, and the quantity sold.

APPENDIX C



Selected Explanation as provided by the Website of Clinical Trials.gov (2017):

1997: Congress Passes Law (FDAMA) Requiring Trial Registration

The first U.S. Federal law to require trial registration was the Food and Drug Administration Modernization Act of 1997 (FDAMA) (PDF). Section 113 of FDAMA required the National Institutes of Health (NIH) to create a public information resource on certain clinical trials regulated by the Food and Drug Administration (FDA)

2000: NIH Releases ClinicalTrials.gov Web Site

The first version of ClinicalTrials.gov was made available to the public on February 29, 2000. At the time, ClinicalTrials.gov primarily included NIH-funded studies.

2000–2004: FDA Issues Guidance for Industry Documents

In 2000 FDA issued a draft Guidance for Industry document, which provided recommendations for researchers submitting information to ClinicalTrials.gov. A final guidance document that incorporated comments from the public was issued in 2002.

2004: ClinicalTrials.gov Wins the Innovations in American Government Award

The Innovations in American Government Awards program highlights exemplary models of government innovation and advances efforts to address the Nation's most pressing public concerns.

2005: International Committee of Medical Journal Editors Requires Trial Registration

In 2005 the International Committee of Medical Journal Editors (ICMJE) began requiring trial registration as a condition of publication.

2005: State of Maine Passes Clinical Studies Registration Law (Repealed in 2011)

In 2005 the State of Maine passed a law requiring prescription drug manufacturers or labelers to submit clinical study registration and results information to ClinicalTrials.gov. In 2011 the law was repealed; it is no longer in effect.

2006: World Health Organization Establishes Trial Registration Policy

In 2006 the World Health Organization (WHO) stated that all clinical trials should be registered, and it identified a minimum trial registration dataset of 20 items and in 2007 launched the International Clinical Trials Registry Platform (ICTRP).

2007: Congress Passes Law (FDAAA) Expanding ClinicalTrials.gov Submission Requirements

In 2007 the requirements for submission to Clinical Trials.gov were expanded after Congress passed the Food and Drug Administration Amendments Act of 2007 (FDAAA). Section 801 of FDAAA (FDAAA 801) required more types of trials to be registered; additional trial registration information; and the submission of summary results, including adverse events, for certain trials. The law also included penalties for noncompliance, such as the withholding of NIH grant funding and civil monetary penalties of up to \$10,000 a day.

2008: ClinicalTrials.gov Releases Results Database

In September 2008, as required by FDAAA 801, ClinicalTrials.gov began allowing sponsors and principal investigators to submit the results of clinical studies.³⁸

³⁸ The submission of adverse event information was optional when the results database was released but was required beginning in September 2009.

2008: Declaration of Helsinki Revision Promotes Trial Registration and Results Dissemination

In October, 2008 the 59th World Medical Association (WMA) General Assembly amended the Declaration of Helsinki - Ethical Principles for Medical Research Involving Human Subjects. Two newly added principles (paragraphs 19 and 30) considered the prospective registration and the public disclosure of study results to be ethical obligations.

2009: Public Meeting Held at the National Institutes of Health

In accordance with FDAAA 801, NIH held a public meeting in April 2009 to solicit input from interested individuals about future regulations that will expand the information on Clinical Trials.gov.

2013: European Medicines Agency Expands Clinical Trial Database to Include Summary Results

In October 2013 the European Medicines Agency (EMA) released a new version of the European Clinical Trials Database (EudraCT). Notably, the EudraCT summary results data requirements are "substantially aligned" with those of the Clinical Trials.gov results database.

2014: Notice of Proposed Rulemaking (NPRM) for FDAAA 801 Issued for Public Comment

In November 2014 the U.S. Department of Health and Human Services issued a notice of proposed rulemaking (NPRM) describing the proposed requirements and procedures for registering and submitting the results, including adverse events, of clinical trials on ClinicalTrials.gov, in accordance with FDAAA 801.

2014: NIH Draft Policy on Registration and Results Submission of NIH-Funded Clinical Trials Issued for Public Comment.

In November 2014 NIH proposed a policy to ensure that every clinical trial (see the Revised NIH Definition of "Clinical Trial") that receives NIH funding is registered on Clinical Trials.gov and has summary results submitted and posted in a timely manner, whether subject to FDAAA 801 or not.

2015: National Cancer Institute Issues Clinical Trial Access Policy

In January, 2015 the NIH National Cancer Institute (NCI) issued its Policy Ensuring Public Availability of Results from NCI-supported Clinical Trials. The policy states, "Final Trial Results are expected to be reported in a publicly accessible manner within twelve (12) months of the Trial's Primary Completion Date regardless of whether the clinical trial was completed as planned or terminated earlier."

2016: Final Rule for FDAAA 801 Issued

In September 2016, the U.S. Department of Health and Human Services issued a Final Rule for Clinical Trials Registration and Results Information Submission (42 CFR Part 11) that clarifies and expands the regulatory requirements and procedures for submitting registration and summary results information of clinical trials on ClinicalTrials.gov, in accordance with FDAAA 801. The final rule is intended to make it clear to sponsors, investigators, and the public which trials must be submitted, when they must be submitted, and whether compliance has been achieved.

2016: Final NIH Policy on the Dissemination of NIH-funded Clinical Trial Information Issued

In September 2016, NIH issued a final policy to promote broad and responsible dissemination of information from NIH-funded clinical trials through Clinical Trials.gov. Under this policy, every clinical trial funded in whole or in part by NIH is expected to be registered on Clinical Trials.gov and have summary results information submitted and posted in a timely manner, whether subject to FDAAA 801 or not.

APPENDIX D

ICD-9 Sub-chapter	Number of trials	Neoplasm (cancer) Sub-chapter
Intestinal Infectious Diseases	402	No
Tuberculosis	414	No
Zoonotic Bacterial Diseases	80	No
Other Bacterial Diseases	1749	No
Human Immunodeficiency Virus (HIV) Infection	2909	No
Poliomyelitis And Other Non-Arthropod-Borne Viral Diseases And Prion Diseases Of Central Nervous System	232	No
Viral Diseases Generally Accompanied By Exanthem	627	No
Arthropod-Borne Viral Diseases	210	No
Other Diseases Due To Viruses And Chlamydiae	3344	No
Rickettsioses And Other Arthropod-Borne Diseases	174	No
Syphilis And Other Venereal Diseases	74	No
Other Spirochetal Diseases	14	No
Mycoses	663	No
Helminthiases	86	No
Other Infectious And Parasitic Diseases	532	No
Late Effects Of Infectious And Parasitic Diseases	3	No
Malignant Neoplasm Of Lip, Oral Cavity, And Pharynx	468	Yes
Malignant Neoplasm Of Digestive Organs And Peritoneum	8793	Yes
Malignant Neoplasm Of Respiratory And Intrathoracic Organs	5891	Yes
Malignant Neoplasm Of Bone, Connective Tissue, Skin, And Breast	9034	Yes
Malignant Neoplasm Of Genitourinary Organs	7110	Yes
Malignant Neoplasm Of Other And Unspecified Sites	9340	Yes
Malignant Neoplasm Of Lymphatic And Hematopoietic Tissue	8981	Yes
Neuroendocrine Tumors	382	Yes
Benign Neoplasms	440	Yes
Carcinoma In Situ	1	Yes
Neoplasms Of Uncertain Behavior	2377	Yes
Neoplasms Of Unspecified Nature	2312	Yes
Disorders Of Thyroid Gland	135	No
Diseases Of Other Endocrine Glands	6639	No
Nutritional Deficiencies	526	No
Other Metabolic And Immunity Disorders	5532	No
Diseases Of The Blood And Blood-Forming Organs	3392	No
Psychoses Neurotic Disorders, Personality Disorders, And Other Nonpsychotic Mental	2855	No
Disorders	4348	No
Intellectual Disabilities	5	No
Inflammatory Diseases Of The Central Nervous System	150	No
Organic Sleep Disorders	257	No

Hereditary And Degenerative Diseases Of The Central Nervous System	3541	No
Pain	228	No
Other Headache Syndromes	33	No
Other Disorders Of The Central Nervous System	2466	No
Disorders Of The Peripheral Nervous System	1024	No
Disorders Of The Eye And Adnexa	2440	No
Diseases Of The Ear And Mastoid Process	393	No
Acute Rheumatic Fever	1	No
Chronic Rheumatic Heart Disease	110	No
Hypertensive Disease	1378	No
Ischemic Heart Disease	1933	No
Diseases Of Pulmonary Circulation	613	No
Other Forms Of Heart Disease	2515	No
Cerebrovascular Disease	1285	No
Diseases Of Arteries, Arterioles, And Capillaries	1179	No
Diseases Of Veins And Lymphatics, And Other Diseases Of Circulatory Sys-	1.605	NT
tem	1605	No
Acute Respiratory Infections	455	No
Other Diseases Of The Upper Respiratory Tract	1047	No
Pneumonia And Influenza	1794	No
Chronic Obstructive Pulmonary Disease And Allied Conditions	3159	No
Pneumoconioses And Other Lung Diseases Due To External Agents	18	No
Other Diseases Of Respiratory System	914	No
Diseases Of Oral Cavity, Salivary Glands, And Jaws	841	No
Diseases Of Esophagus, Stomach, And Duodenum	1040	No
Appendicitis	20	No
Hernia Of Abdominal Cavity	20	No
Noninfectious Enteritis And Colitis	1213	No
Other Diseases Of Intestines And Peritoneum	993	No
Other Diseases Of Digestive System	1576	No
Nephritis, Nephrotic Syndrome, And Nephrosis	1508	No
Other Diseases Of Urinary System	1207	No
Diseases Of Male Genital Organs	793	No
Disorders Of Breast	37	No
Inflammatory Disease Of Female Pelvic Organs	816	No
Other Disorders Of Female Genital Tract	1454	No
Ectopic And Molar Pregnancy	12	No
Other Pregnancy With Abortive Outcome	91	No
Complications Mainly Related To Pregnancy Normal Delivery, And Other Indications For Care In Pregnancy, Labor, And	396	No
Delivery	130	No
Complications Occurring Mainly In The Course Of Labor And Delivery	20	No
Complications Of The Puerperium	84	No
Infections Of Skin And Subcutaneous Tissue	205	No

Other Inflammatory Conditions Of Skin And Subcutaneous Tissue	2100	No
Other Diseases Of Skin And Subcutaneous Tissue	1536	No
Arthropathies And Related Disorders	3237	No
Dorsopathies	545	No
Rheumatism, Excluding The Back	1220	No
Osteopathies, Chondropathies, And Acquired Musculoskeletal Deformities	982	No
Congenital Anomalies	789	No
Maternal Causes Of Perinatal Morbidity And Mortality	4	No
Other Conditions Originating In The Perinatal Period	155	No
Symptoms	6901	No
Nonspecific Abnormal Findings	402	No
Ill-Defined And Unknown Causes Of Morbidity And Mortality	195	No
Fractures	134	No
Sprains And Strains Of Joints And Adjacent Muscles	22	No
Intracranial Injury, Excluding Those With Skull Fracture	226	No
Internal Injury Of Thorax, Abdomen, And Pelvis	83	No
Open Wounds	252	No
Injury To Blood Vessels	7	No
Late Effects Of Injuries, Poisonings, Toxic Effects, And Other External Causes	3	No
Superficial Injury	28	No
Contusion With Intact Skin Surface	15	No
Burns	119	No
Injury To Nerves And Spinal Cord	204	No
Certain Traumatic Complications And Unspecified Injuries	138	No
Poisoning By Drugs, Medicinal And Biological Substances	60	No
Toxic Effects Of Substances Chiefly Nonmedicinal As To Source	78	No
Other And Unspecified Effects Of External Causes	2264	No
Complications Of Surgical And Medical Care, Not Elsewhere Classified	515	No
Persons With Potential Healthhazards Related To Communicable Diseases	54	No
Persons With Need For Isolation, Other Potential Health Hazards And Prophylactic Measures	41	No
Persons With Potential Health Hazards Related To Personal And Family Histo-	71	110
ry	16	No
Persons Encountering Health Services In Circumstances Related To Reproduc- tion And Development	233	No
Persons With A Condition Influencing Their Health Status	835	No
Persons Encountering Health Services For Specific Procedures And Aftercare	31	No
Persons Without Reported Diagnosis Encountered During Examination And Investigation Of Individuals And Populations	214	No
\sim 1		

APPENDIX E

Identifying publicly listed firms

In order to understand the "lineage" (ownership histories) of firms, we take advantage of data on a firm's "Ancestor" as provided by the Thompson Reuters Permanent Identifier ("PermID") database. Thompson Reuters describes the database as "a machine-readable identifier developed to create a unique reference for any data item" noting that a "PermID provides comprehensive identification across a wide variety of entity types including organizations, instruments, funds, issuers and people."³⁹ We match firms in the Cortellis data to the firms' PermIDs: 90.0% of the companies in the Cortellis database have PermID information (137,160 out of 152,357). Of the137,160 companies with PermIDs we matched 99.2% of them with the PermID data. This results in firm-specific data on whether or not a firm is publicly listed. The same database also allows us to observe if a firm has been acquired by a publicly listed firm ("ancestor"). Based on a combination of trial date (from Cortellis) and acquisition data (from the PermID database), we can understand whether a trial was sponsored by a publicly listed firm (*and/) or* whether or not the sponsor was a subsidiary of a publicly listed firm.

As a result of the data considerations described below, we assign upper and lower-bound measures of whether or not a firm was publicly listed at the time of an observed clinical trial as follows.

	Firm	Ancestor	Public ₀	$Public_1$	Public ₂	Public ₃
		Ancestor (AKA par-	Firm or its ancestor	Firm is publicly	Ancestor is	Either <i>Public</i> ₁ or
		ent) firm observed at	is publicly traded on	traded (observed	publicly traded	Public ₂ is TRUE
		time = T	trial date (unob-	at time = T)	(observed at	
			served true status)		time = T)	
1	Pfizer Inc	Pfizer Inc	TRUE	TRUE	TRUE	TRUE
2	Pfizer Inc (India)	Pfizer Inc	TRUE	FALSE	TRUE	TRUE
3	Small Bio Corp.	GSK	FALSE	FALSE	TRUE	TRUE

Firms

³⁹ More detail can be found at https://financial.thomsonreuters.com/en/products/data-analytics/marketdata/reference-data/permid-data-management.html

4	Genentech	Roche	TRUE	FALSE	TRUE	TRUE
5	Xenoport	Arbor Pharmaceuti-	TRUE	FALSE	FALSE	FALSE
		cals				
6	ALK-Abello	Lundbeck Founda-	TRUE	TRUE	FALSE	TRUE
		tion				

We use ancestor firms' public status instead of firms' (own) public status assigning legitimate subsidiaries to their parent company's status as wanted (Row 2); however, this method also assigns some acquired firms to an incorrect status.

In Row 3 above, Small Bio Corp. conducts a trial as a privately owned firm at time 0 and is acquired by GSK at time t > 0. Due to data limitations we observe only the most recent firm ancestor (GSK) at time of data collection T > t > 0, and thus the ancestor's public status at time T (TRUE) misrepresents Small Bio's status on the trial date. This is not an issue for firms that were publicly traded before being acquired as long as the acquiring firm is public as well (as in the example in Row 4). This is, however, a complication for firms that were publicly traded and then "delisted" after being purchased by a private firm (as in the example in Row 5).

Rarely, firms are listed as public with non-publicly traded ancestors. This generally indicates partial private ownership of a public firm (as in the example in Row 6).

None of the measures of $Public_j|_{j\in 1,2,3}$ match the unobserved true public status ($Public_0$) for each case, but they can still be useful in a bounding exercise. Because $Public_1$ is never TRUE in any case that $Public_0$ is FALSE, it can be used as a lower bound for $Public_0$.

Measure 3 is NOT an upper bound on Measure 0 because, as is the case with Xenoport, $Public_0 = TRUE$ does not imply $Public_3 = TRUE$. However, the true share of trials run by public firms will be bounded above by Measure 3 share as long as there are more trials misclassified as public (due to a later acquisition) than misclassified as private. This is proven below: Share Public₃

$$= \frac{\#Public\ Trials + \#Misclassified_{Private \rightarrow Public} - \#Misclassified_{Public \rightarrow Private}}{\#Trials}$$

 $If \# Misclassified_{Private \rightarrow Public} > \# Misclassified_{Public \rightarrow Private} \Rightarrow$

Share
$$Public_3 > \frac{\#Public\ Trials}{\#Trials} = Share\ Public_0$$

So in this case, *Share Public*₃ is an upper bound on the true share of trials funded by public firms.

We cannot directly measure the number of misclassified trials to test whether this assumption holds, but because these misclassifications result from mergers and acquisitions, public firms acquiring private firms will likely make up the lion's share of such activity and the bound will hold.

The process by which we calculate dummy variables indicating whether a trial is public by the different measures is outlined below:

- 1. For each firm
 - a. $Public_1 = \mathbf{1}(firm \ is \ public \ in \ 2017);$
 - b. $Public_2 = \mathbf{1}(firm's \ ancestor \ is \ public \ in \ 2017)$
- 2. For each trial and firm recode
 - a. $Public_1 = 0$ if IPO Date > Trial Date.
 - b. $Public_2 = 0$ if Ancestor IPO Date > Trial Date.
- 3. For each firm-ancestor pair calculate $Public_3 = \max\{Public_1, Public_2\}$.
- 4. For each trial, calculate whether any public firms were involved with the trial:
 - a. Public Trial $_1 = \max\left\{\left\{Public_{1j}: j \in J\right\}\right\}$
 - b. Public Trial₃ = max $\{\{Public_{3j}: j \in J\}\}$

for the set J of firm – ancestor pairs involved with the trial

APPENDIX SOURCES:

AIDSinfo. Guidelines for the Use of Antiretroviral Agents in HIV-1-Infected Adults and Adolescents. December 1, 2007. Accessed October 2016. Available at: https://aidsinfo.nih.gov/guidelines/html/1/adult-and-adolescent-arv-guidelines/7/hla-b--5701-screening

Basu NN, Ingham S, Hodson J, Lalloo F, Bulman M, Howell A, Evans DG. Risk of contralateral breast cancer in BRCA1 and BRCA2 mutation carriers: a 30-year semi-prospective analysis. Fam Cancer. 2015 Dec;14(4):531–8. doi: 10.1007/s10689-015-9825-9. PubMed PMID: 26239694.

ClinicalTrials.gov. History, Policies, and Laws. July, 2017. Accessed August 2017. Available at: https://clinicaltrials.gov/ct2/about-site/history

Epstein JI, Egevad L, Amin MB, Delahunt B, Srigley JR, Humphrey PA. Grading Committee. The 2014 International Society of Urological Pathology (ISUP) Consensus Conference on Gleason Grading of Prostatic Carcinoma: Definition of Grading Patterns and Proposal for a New Grading System. Am J Surg Pathol. 2016 Feb;40(2):244–52. doi: 10.1097/PAS.00000000000000530. PubMed PMID: 26492179.

Farrell PM, Rosenstein BJ, White TB, Accurso FJ, Castellani C, Cutting GR, Durie PR, Legrys VA, Massie J, Parad RB, Rock MJ, Campbell PW 3rd. Cystic Fibrosis Foundation. Guidelines for diagnosis of cystic fibrosis in newborns through older adults: Cystic Fibrosis Foundation consensus report. J Pediatr. 2008 Aug;153(2):S4–S14. doi: 10.1016/j.jpeds.2008.05.005. PubMed PMID: 18639722.

FDA-NIH Biomarker Working Group. "BEST (Biomarkers, EndpointS, and other Tools) Resource." (2016).

Gordetsky J, Epstein J. Grading of prostatic adenocarcinoma: current state and prognostic implications. Diagn Pathol. 2016 Mar 9;11:25. doi: 10.1186/s13000-016-0478-2. PubMed PMID: 26956509.

Jameson E, Jones S, Remmington T. Enzyme replacement therapy with laronidase (Aldurazyme®) for treating mucopolysaccharidosis type I. Cochrane Database Syst Rev. 2016 Apr 1;4:CD009354. doi: 10.1002/14651858.CD009354.pub4. PubMed PMID: 27033167.

Khan MJ, Castle PE, Lorincz AT, Wacholder S, Sherman M, Scott DR, Rush BB, Glass AG, Schiffman M. The elevated 10-year risk of cervical precancer and cancer in women with human papillomavirus (HPV) type 16 or 18 and the possible utility of type-specific HPV testing in clinical practice. J Natl Cancer Inst. 2005 Jul 20;97(14):1072–9. doi: 10.1093/jnci/dji187. PubMed PMID: 16030305.

Kujovich JL, Factor V. Leiden thrombophilia. Genet Med. 2011 Jan;13(1):1–16. doi: 10.1097/GIM.0b013e3181faa0f2. PubMed PMID: 21116184.

National Kidney Foundation. K/DOQI Clinical Practice Guidelines for Chronic Kidney Disease: Evaluation, Classification and Stratification. Am J Kidney Dis 39:S1-S266, 2002 (suppl 1). Accessed December 2016. Available at:

https://www.kidney.org/sites/default/files/docs/ckd_evaluation_classification_stratification.pdf

"NIMH » Research Funding Frequently Asked Questions (FAQs).". https://www.nimh.nih.gov/funding/grant-writing-and-application-process/research-funding-frequently-asked-questions-faqs.shtml (accessed August 8, 2017).

Papageorghiou A, Ohuma E, Gravett M, Hirst J, Silveira M, Lambert A, Carvalho M, Jaffer Y, Altman D, Noble J, Bertino E, Purwar M, Pang R, Ismail L, Victora C, Bhutta Z, Kennedy S, Villar J. International standards for symphysis-fundal height based on serial measurements from the Fetal Growth Longitudinal Study of the INTERGROWTH-21st Project: prospective cohort study in eight countries. BMJ. 2016 Oct;355:i5662. doi: 10.1136/bmj.i5662. PubMed PMID: 27821614.

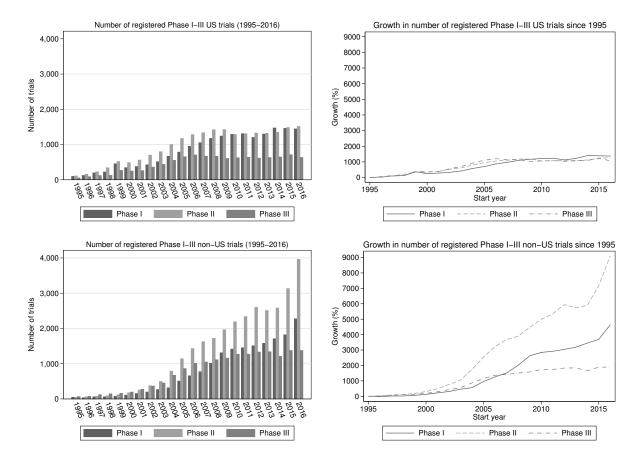
Schiffman M, Glass AG, Wentzensen N, Rush BB, Castle PE, Scott DR, Buckland J, Sherman ME, Rydzak G, Kirk P, Lorincz AT, Wacholder S, Burk RD. A long-term prospective study of type-specific human papillomavirus infection and risk of cervical neoplasia among 20,000 women in the Portland Kaiser Cohort Study. Cancer Epidemiol Biomarkers Prev. 2011 Jul;20(7):1398–409. doi: 10.1158/1055-9965.EPI-11-0206. PubMed PMID: 21602310.

Senior JR. Evolution of the Food and Drug Administration approach to liver safety assessment for new drugs: current status and challenges. Drug Saf. 2014 Nov;37 Suppl 1:S9–17. doi: 10.1007/s40264-014-0182-7. PubMed PMID: 25352324.

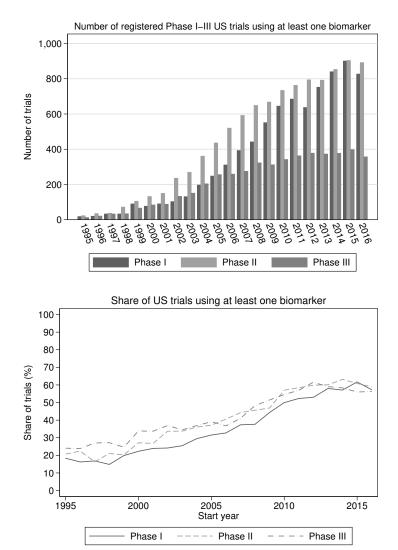
Stohl W, Hilbert DM. The discovery and development of belimumab: the anti-BLyS-lupus connection. Nat Biotechnol. 2012 Jan 9;30(1):69–77. doi: 10.1038/nbt.2076. PubMed PMID: 22231104.

Wasung ME, Chawla LS, Madero M. Biomarkers of renal function, which and when? Clin Chim Acta. 2015 Jan 1;438:350–7. doi: 10.1016/j.cca.2014.08.039. PubMed PMID: 25195004.

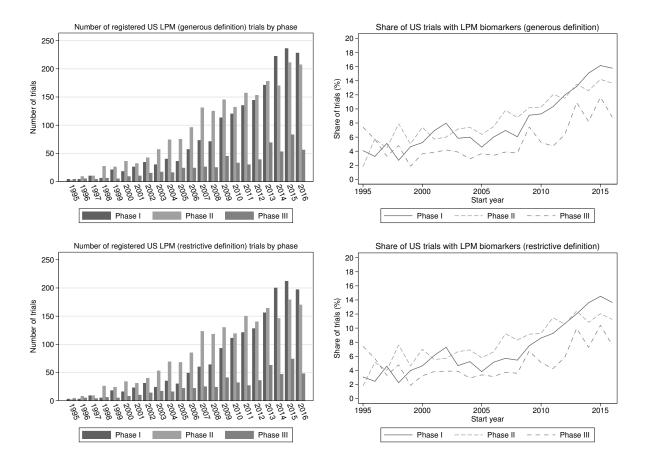
Appendices



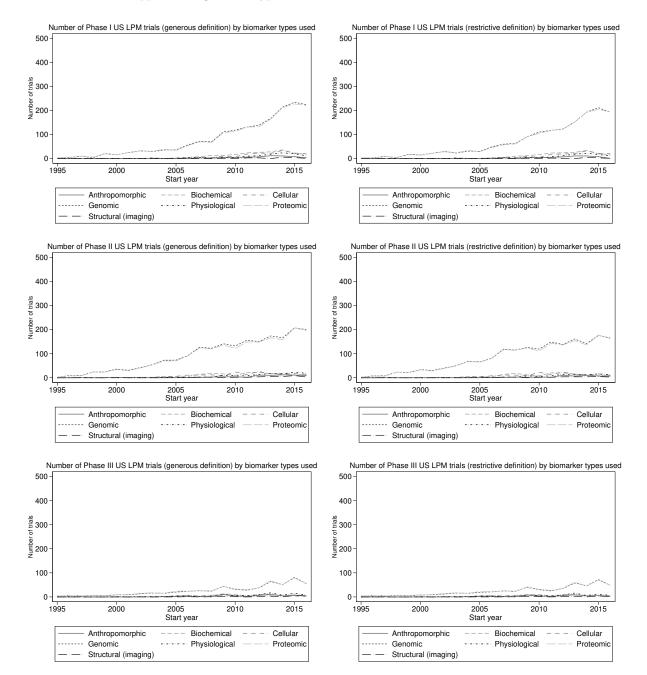
Appendix Figure A: U.S. Clinical trials over time



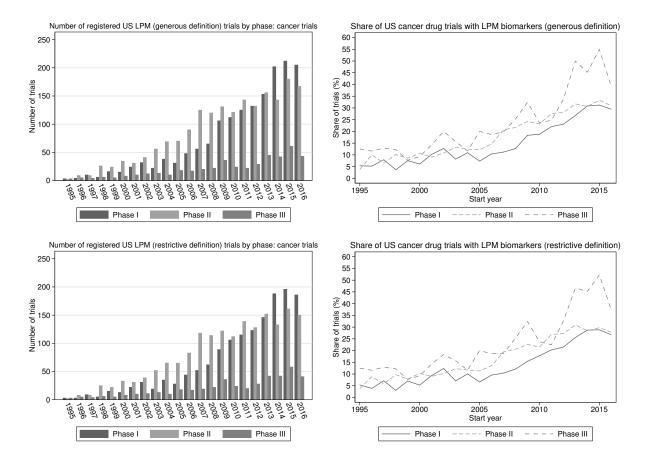
Appendix Figure B: U.S. Clinical trials using biomarkers



Appendix Figure C: U.S. Clinical trials for LPMs



Appendix Figure D: Types of biomarkers used in U.S. LPM trials



Appendix Figure E: U.S. clinical trials for LPMs, cancer indications only

Generous definition								
	All	All	P1	P1	P2	P2	P3	P3
	Count	%	Count	%	Count	%	Count	%
1995	8	6.15	3	5.36	2	4	3	12.5
1996	18	8.57	4	5.19	9	10	5	11.6
1997	23	7.82	10	7.94	9	6.57	4	12.9
1998	38	8.15	6	3.66	26	10.3	6	12.2
1999	45	8.09	16	7.55	24	8.57	5	7.81
2000	57	8.78	15	6.1	34	10.7	8	9.3
2001	65	10.1	24	10.2	31	9.09	10	14.3
2002	85	12.3	32	12.8	41	10.8	12	20
2003	91	11.8	22	8.21	56	13.2	13	15.7
2004	117	11.8	${38}$	10.9	69	12.5	10	11.6
2005	119	11	31	7.33	70	12.2	18	20
2006	155	13.3	48	10.4	90	14.7	17	18.7
2007	201	16.7	56	11.2	125	20.7	20	19.8
2008	$201 \\ 207$	18	65	12.7	120	21.7	$\frac{20}{22}$	25.3
2009	271	22.2	106	18.3	129	24.1	36	32.7
2010	257	21.1	112	18.8	121	23.3	$\frac{33}{24}$	24
2011	290	24.8	125	22	143	27.8	22	24.7
2012	293	26.1	132	23.1	132	21.0 28.3	29	34.1
2012	354	30.8	152	26.8	$152 \\ 156$	31.9	$\frac{25}{45}$	50
2013	387	31.9	202	30.8	143	30.8	40	45.2
2014	453	34.2	$202 \\ 212$	31.3	140	33.5	42 61	40.2 55
2015	413	30.9	$212 \\ 205$	29.5	$160 \\ 165$	31	43	39.4
2010	110	00.0	Restric			01	10	00.1
	All	All	P1	P1	P2	P2	P3	P3
	Count	%	Count	%	Count	%	Count	%
1995	8	6.15	3	5.36	2	4	3	12.5
1996	16	7.62	3	3.9	8	8.89	5	11.6
1997	21	7.14	9	7.14	8	5.84	4	12.9
1998	36	7.73	5	3.05	25	9.88	6	12.2
1999	42	7.55	15	7.08	22	7.86	5	7.81
2000	54	8.32	13	5.28	33	10.4	8	9.3
2001	63	9.75	22	9.36	31	9.09	10	14.3
2002	81	11.7	31	12.4	39	10.3	11	18.3
2003	84	10.9	19	7.09	52	12.3	13	15.7
2004	110	11.1	35	10.1	65	11.7	10	11.6
2005	111	10.2	28	6.62	65	11.3	18	20
2006	144	12.4	44	9.54	83	13.5	17	18.7
2007	189	15.7	52	10.4	118	19.6	19	18.8
2008	198	17.2	62	12.1	114	20.7	22	25.3
2009	245	20	89	15.4	120	22.4	36	32.7
2010	242	19.9	106	17.8	112	21.5	24	24
2011	274	23.4	115	20.3	139	27	20	22.5
2012	279	24.8	123	21.5	128	27.4	$\frac{1}{28}$	32.9
		29.6	146	25.6	152	31.1	42	46.7
2013	540	49.0						
$2013 \\ 2014$	$\frac{340}{363}$						42	45.2
$2013 \\ 2014 \\ 2015$	$\frac{340}{363}$ 415	$30 \\ 31.3$	188 196	28.7 29	$133 \\ 161$	$\begin{array}{c} 28.7\\ 30 \end{array}$	$\frac{42}{58}$	$45.2 \\ 52.3$

Appendix Table I: U.S. likely precision medicine (LPM) trials (1995-2016):

Generous definition								
	All	All	P1	P1	P2	P2	P3	P3
	Count	%	Count	%	Count	%	Count	%
1995	8	6.15	3	5.36	2	4	3	12.5
1996	18	8.57	4	5.19	9	10	5	11.6
1997	23	7.82	10	7.94	9	6.57	4	12.9
1998	38	8.15	6	3.66	26	10.3	6	12.2
1999	45	8.09	16	7.55	24	8.57	5	7.81
2000	57	8.78	15	6.1	34	10.7	8	9.3
2001	65	10.1	24	10.2	31	9.09	10	14.3
2002	85	12.3	32	12.8	41	10.8	12	20
2003	91	11.8	22	8.21	56	13.2	13	15.7
2004	117	11.8	38	10.9	69	12.5	10	11.6
2005	119	11	31	7.33	70	12.2	18	20
2006	155	13.3	48	10.4	90	14.7	17	18.7
2007	201	16.7	56	11.2	125	20.7	20	19.8
2008	207	18	65	12.7	$120 \\ 120$	21.7	$\frac{20}{22}$	25.3
2009	271	22.2	106	18.3	120	24.1	36	32.7
2010	257	21.1	112	18.8	120	23.3	$\frac{33}{24}$	24
2010	290	24.8	$112 \\ 125$	22	143	27.8	$\frac{21}{22}$	24.7
2011	293	26.1	132	23.1	132	21.0 28.3	29	34.1
2012	354	30.8	$152 \\ 153$	26.8	$152 \\ 156$	31.9	$\frac{25}{45}$	50
2010	387	31.9	202	30.8	143	30.8	40	45.2
2014	453	34.2	$202 \\ 212$	31.3	140	33.5	42 61	40.2 55
2015	$403 \\ 413$	30.9	$212 \\ 205$	29.5	$160 \\ 165$	31	43	39.4
2010	110	00.0	Restric			01	10	00.1
	All	All	P1	P1	P2	P2	P3	P3
	Count	%	Count	%	Count	%	Count	%
1995	8	6.15	3	5.36	2	4	3	12.5
1996	16	7.62	3	3.9	8	8.89	5	11.6
1997	21	714	0		0	0.09	0	11.0
1998	<i>4</i> 1	1.14	9	7.14		5.89	3 4	$11.0 \\ 12.9$
	36	$7.14 \\ 7.73$	9 5	$7.14 \\ 3.05$	8	5.84	4	
1999		$7.14 \\ 7.73 \\ 7.55$		3.05	$\frac{8}{25}$	$5.84 \\ 9.88$		12.9
	$\begin{array}{c} 36 \\ 42 \end{array}$	$7.73 \\ 7.55$	$\frac{5}{15}$	$3.05 \\ 7.08$		5.84	$4\\6\\5$	12.9 12.2 7.81
2000	$36 \\ 42 \\ 54$	$7.73 \\ 7.55 \\ 8.32$	$5 \\ 15 \\ 13$	$3.05 \\ 7.08 \\ 5.28$		5.84 9.88 7.86 10.4	$4 \\ 6 \\ 5 \\ 8$	12.9 12.2 7.81 9.3
	$36 \\ 42 \\ 54 \\ 63$	7.73 7.55 8.32 9.75	$5 \\ 15 \\ 13 \\ 22$	$3.05 \\ 7.08$		$5.84 \\ 9.88 \\ 7.86$	$ \begin{array}{c} 4 \\ 6 \\ 5 \\ 8 \\ 10 \end{array} $	$12.9 \\ 12.2 \\ 7.81 \\ 9.3 \\ 14.3$
2000 2001 2002	$36 \\ 42 \\ 54 \\ 63 \\ 81$	$7.73 \\ 7.55 \\ 8.32 \\ 9.75 \\ 11.7$	$5 \\ 15 \\ 13 \\ 22 \\ 31$	$3.05 \\ 7.08 \\ 5.28 \\ 9.36 \\ 12.4$	8 25 22 33 31 39	5.84 9.88 7.86 10.4 9.09 10.3	$ \begin{array}{c} 4 \\ 6 \\ 5 \\ 8 \\ 10 \\ 11 \end{array} $	12.9 12.2 7.81 9.3 14.3 18.3
2000 2001 2002 2003	$36 \\ 42 \\ 54 \\ 63 \\ 81 \\ 84$	$7.73 \\ 7.55 \\ 8.32 \\ 9.75 \\ 11.7 \\ 10.9$	$5 \\ 15 \\ 13 \\ 22 \\ 31 \\ 19$	3.05 7.08 5.28 9.36 12.4 7.09		$5.84 \\ 9.88 \\ 7.86 \\ 10.4 \\ 9.09 \\ 10.3 \\ 12.3$	$ \begin{array}{c} 4 \\ 6 \\ 5 \\ 8 \\ 10 \\ 11 \\ 13 \\ \end{array} $	$12.9 \\ 12.2 \\ 7.81 \\ 9.3 \\ 14.3 \\ 18.3 \\ 15.7$
2000 2001 2002 2003 2004	$36 \\ 42 \\ 54 \\ 63 \\ 81 \\ 84 \\ 110$	$7.73 \\ 7.55 \\ 8.32 \\ 9.75 \\ 11.7 \\ 10.9 \\ 11.1$	$5 \\ 15 \\ 13 \\ 22 \\ 31 \\ 19 \\ 35$	3.05 7.08 5.28 9.36 12.4 7.09 10.1		$5.84 \\9.88 \\7.86 \\10.4 \\9.09 \\10.3 \\12.3 \\11.7$	$\begin{array}{c} 4\\ 6\\ 5\\ 8\\ 10\\ 11\\ 13\\ 10\end{array}$	$12.9 \\ 12.2 \\ 7.81 \\ 9.3 \\ 14.3 \\ 18.3 \\ 15.7 \\ 11.6$
2000 2001 2002 2003 2004 2005	$36 \\ 42 \\ 54 \\ 63 \\ 81 \\ 84 \\ 110 \\ 111$	$7.73 \\ 7.55 \\ 8.32 \\ 9.75 \\ 11.7 \\ 10.9 \\ 11.1 \\ 10.2$	$5 \\ 15 \\ 13 \\ 22 \\ 31 \\ 19 \\ 35 \\ 28$	$\begin{array}{c} 3.05 \\ 7.08 \\ 5.28 \\ 9.36 \\ 12.4 \\ 7.09 \\ 10.1 \\ 6.62 \end{array}$		$5.84 \\9.88 \\7.86 \\10.4 \\9.09 \\10.3 \\12.3 \\11.7 \\11.3$	$ \begin{array}{c} 4\\ 6\\ 5\\ 8\\ 10\\ 11\\ 13\\ 10\\ 18\\ \end{array} $	$12.9 \\ 12.2 \\ 7.81 \\ 9.3 \\ 14.3 \\ 18.3 \\ 15.7 \\ 11.6 \\ 20$
2000 2001 2002 2003 2004 2005 2006	$36 \\ 42 \\ 54 \\ 63 \\ 81 \\ 84 \\ 110 \\ 111 \\ 144$	$7.73 \\ 7.55 \\ 8.32 \\ 9.75 \\ 11.7 \\ 10.9 \\ 11.1 \\ 10.2 \\ 12.4$	$5 \\ 15 \\ 13 \\ 22 \\ 31 \\ 19 \\ 35 \\ 28 \\ 44$	$\begin{array}{c} 3.05 \\ 7.08 \\ 5.28 \\ 9.36 \\ 12.4 \\ 7.09 \\ 10.1 \\ 6.62 \\ 9.54 \end{array}$	$egin{array}{c} 8\\ 25\\ 22\\ 33\\ 31\\ 39\\ 52\\ 65\\ 65\\ 83 \end{array}$	$5.84 \\ 9.88 \\ 7.86 \\ 10.4 \\ 9.09 \\ 10.3 \\ 12.3 \\ 11.7 \\ 11.3 \\ 13.5 \\ \end{cases}$	$ \begin{array}{c} 4\\ 6\\ 5\\ 8\\ 10\\ 11\\ 13\\ 10\\ 18\\ 17\\ \end{array} $	$\begin{array}{c} 12.9\\ 12.2\\ 7.81\\ 9.3\\ 14.3\\ 18.3\\ 15.7\\ 11.6\\ 20\\ 18.7 \end{array}$
2000 2001 2002 2003 2004 2005 2006 2007	$36 \\ 42 \\ 54 \\ 63 \\ 81 \\ 84 \\ 110 \\ 111 \\ 144 \\ 189$	$\begin{array}{c} 7.73\\ 7.55\\ 8.32\\ 9.75\\ 11.7\\ 10.9\\ 11.1\\ 10.2\\ 12.4\\ 15.7\end{array}$	$5 \\ 15 \\ 13 \\ 22 \\ 31 \\ 19 \\ 35 \\ 28 \\ 44 \\ 52$	$\begin{array}{c} 3.05 \\ 7.08 \\ 5.28 \\ 9.36 \\ 12.4 \\ 7.09 \\ 10.1 \\ 6.62 \\ 9.54 \\ 10.4 \end{array}$	$ \begin{array}{r} 8 \\ 25 \\ 22 \\ 33 \\ 31 \\ 39 \\ 52 \\ 65 \\ 65 \\ 83 \\ 118 \\ \end{array} $	$5.84 \\ 9.88 \\ 7.86 \\ 10.4 \\ 9.09 \\ 10.3 \\ 12.3 \\ 11.7 \\ 11.3 \\ 13.5 \\ 19.6 \\ \end{cases}$	$ \begin{array}{c} 4\\ 6\\ 5\\ 8\\ 10\\ 11\\ 13\\ 10\\ 18\\ 17\\ 19\\ \end{array} $	$\begin{array}{c} 12.9\\ 12.2\\ 7.81\\ 9.3\\ 14.3\\ 18.3\\ 15.7\\ 11.6\\ 20\\ 18.7\\ 18.8 \end{array}$
2000 2001 2002 2003 2004 2005 2006 2007 2008	$36 \\ 42 \\ 54 \\ 63 \\ 81 \\ 84 \\ 110 \\ 111 \\ 144 \\ 189 \\ 198$	$\begin{array}{c} 7.73\\ 7.55\\ 8.32\\ 9.75\\ 11.7\\ 10.9\\ 11.1\\ 10.2\\ 12.4\\ 15.7\\ 17.2 \end{array}$	$5 \\ 15 \\ 13 \\ 22 \\ 31 \\ 19 \\ 35 \\ 28 \\ 44 \\ 52 \\ 62$	$\begin{array}{c} 3.05 \\ 7.08 \\ 5.28 \\ 9.36 \\ 12.4 \\ 7.09 \\ 10.1 \\ 6.62 \\ 9.54 \\ 10.4 \\ 12.1 \end{array}$	$\begin{array}{c} 8\\ 25\\ 22\\ 33\\ 31\\ 39\\ 52\\ 65\\ 65\\ 83\\ 118\\ 114\\ \end{array}$	$5.84 \\ 9.88 \\ 7.86 \\ 10.4 \\ 9.09 \\ 10.3 \\ 12.3 \\ 11.7 \\ 11.3 \\ 13.5 \\ 19.6 \\ 20.7 \\ \end{cases}$	$\begin{array}{c} 4 \\ 6 \\ 5 \\ 8 \\ 10 \\ 11 \\ 13 \\ 10 \\ 18 \\ 17 \\ 19 \\ 22 \end{array}$	$\begin{array}{c} 12.9\\ 12.2\\ 7.81\\ 9.3\\ 14.3\\ 18.3\\ 15.7\\ 11.6\\ 20\\ 18.7\\ 18.8\\ 25.3\\ \end{array}$
2000 2001 2002 2003 2004 2005 2006 2007 2008 2009	36 42 54 63 81 84 110 111 144 189 198 245	$\begin{array}{c} 7.73\\ 7.55\\ 8.32\\ 9.75\\ 11.7\\ 10.9\\ 11.1\\ 10.2\\ 12.4\\ 15.7\\ 17.2\\ 20\\ \end{array}$	$5 \\ 15 \\ 13 \\ 22 \\ 31 \\ 19 \\ 35 \\ 28 \\ 44 \\ 52 \\ 62 \\ 89$	$\begin{array}{c} 3.05 \\ 7.08 \\ 5.28 \\ 9.36 \\ 12.4 \\ 7.09 \\ 10.1 \\ 6.62 \\ 9.54 \\ 10.4 \\ 12.1 \\ 15.4 \end{array}$	$\begin{array}{c} 8\\ 25\\ 22\\ 33\\ 31\\ 39\\ 52\\ 65\\ 65\\ 83\\ 118\\ 114\\ 120\\ \end{array}$	$5.84 \\9.88 \\7.86 \\10.4 \\9.09 \\10.3 \\12.3 \\11.7 \\11.3 \\13.5 \\19.6 \\20.7 \\22.4$	$\begin{array}{c} 4 \\ 6 \\ 5 \\ 8 \\ 10 \\ 11 \\ 13 \\ 10 \\ 18 \\ 17 \\ 19 \\ 22 \\ 36 \end{array}$	$\begin{array}{c} 12.9\\ 12.2\\ 7.81\\ 9.3\\ 14.3\\ 18.3\\ 15.7\\ 11.6\\ 20\\ 18.7\\ 18.8\\ 25.3\\ 32.7\\ \end{array}$
2000 2001 2002 2003 2004 2005 2006 2007 2008 2009 2010	36 42 54 63 81 84 110 111 144 189 198 245 242	$\begin{array}{c} 7.73\\ 7.55\\ 8.32\\ 9.75\\ 11.7\\ 10.9\\ 11.1\\ 10.2\\ 12.4\\ 15.7\\ 17.2\\ 20\\ 19.9\end{array}$	5 15 13 22 31 19 35 28 44 52 62 89 106	$\begin{array}{c} 3.05 \\ 7.08 \\ 5.28 \\ 9.36 \\ 12.4 \\ 7.09 \\ 10.1 \\ 6.62 \\ 9.54 \\ 10.4 \\ 12.1 \\ 15.4 \\ 17.8 \end{array}$	$\begin{array}{c} 8\\ 25\\ 22\\ 33\\ 31\\ 39\\ 52\\ 65\\ 65\\ 83\\ 118\\ 114\\ 120\\ 112\\ \end{array}$	$5.84 \\9.88 \\7.86 \\10.4 \\9.09 \\10.3 \\12.3 \\11.7 \\11.3 \\13.5 \\19.6 \\20.7 \\22.4 \\21.5 \\$	$\begin{array}{c} 4 \\ 6 \\ 5 \\ 8 \\ 10 \\ 11 \\ 13 \\ 10 \\ 18 \\ 17 \\ 19 \\ 22 \\ 36 \\ 24 \end{array}$	$\begin{array}{c} 12.9\\ 12.2\\ 7.81\\ 9.3\\ 14.3\\ 18.3\\ 15.7\\ 11.6\\ 20\\ 18.7\\ 18.8\\ 25.3\\ 32.7\\ 24 \end{array}$
2000 2001 2002 2003 2004 2005 2006 2007 2008 2009 2010 2011	36 42 54 63 81 84 110 111 144 189 198 245 242 274	$\begin{array}{c} 7.73\\ 7.55\\ 8.32\\ 9.75\\ 11.7\\ 10.9\\ 11.1\\ 10.2\\ 12.4\\ 15.7\\ 17.2\\ 20\\ 19.9\\ 23.4 \end{array}$	5 15 13 22 31 19 35 28 44 52 62 89 106 115	$\begin{array}{c} 3.05 \\ 7.08 \\ 5.28 \\ 9.36 \\ 12.4 \\ 7.09 \\ 10.1 \\ 6.62 \\ 9.54 \\ 10.4 \\ 12.1 \\ 15.4 \\ 17.8 \\ 20.3 \end{array}$	$\begin{array}{c} 8\\ 25\\ 22\\ 33\\ 31\\ 39\\ 52\\ 65\\ 65\\ 83\\ 118\\ 114\\ 120\\ 112\\ 139\\ \end{array}$	$5.84 \\ 9.88 \\ 7.86 \\ 10.4 \\ 9.09 \\ 10.3 \\ 12.3 \\ 11.7 \\ 11.3 \\ 13.5 \\ 19.6 \\ 20.7 \\ 22.4 \\ 21.5 \\ 27 \\ 10.5 \\ 20.7 \\ 22.4 \\ 21.5 \\ 27 \\ 10.5 \\ 20.7 \\ 22.4 \\ 21.5 \\ 27 \\ 10.5 \\ 20.7 \\ 22.4 \\ 21.5 \\ 27 \\ 20.5 \\ 2$	$\begin{array}{c} 4 \\ 6 \\ 5 \\ 8 \\ 10 \\ 11 \\ 13 \\ 10 \\ 18 \\ 17 \\ 19 \\ 22 \\ 36 \\ 24 \\ 20 \end{array}$	$\begin{array}{c} 12.9\\ 12.2\\ 7.81\\ 9.3\\ 14.3\\ 15.7\\ 11.6\\ 20\\ 18.7\\ 18.8\\ 25.3\\ 32.7\\ 24\\ 22.5 \end{array}$
2000 2001 2002 2003 2004 2005 2006 2007 2008 2009 2010 2011 2012	36 42 54 63 81 84 110 111 144 189 198 245 242 274 279	$\begin{array}{c} 7.73\\ 7.55\\ 8.32\\ 9.75\\ 11.7\\ 10.9\\ 11.1\\ 10.2\\ 12.4\\ 15.7\\ 17.2\\ 20\\ 19.9\\ 23.4\\ 24.8 \end{array}$	5 15 13 22 31 19 35 28 44 52 62 89 106 115 123	$\begin{array}{c} 3.05 \\ 7.08 \\ 5.28 \\ 9.36 \\ 12.4 \\ 7.09 \\ 10.1 \\ 6.62 \\ 9.54 \\ 10.4 \\ 12.1 \\ 15.4 \\ 17.8 \\ 20.3 \\ 21.5 \end{array}$	$\begin{array}{c} 8\\ 25\\ 22\\ 33\\ 31\\ 39\\ 52\\ 65\\ 65\\ 83\\ 118\\ 114\\ 120\\ 112\\ 139\\ 128\\ \end{array}$	$5.84 \\ 9.88 \\ 7.86 \\ 10.4 \\ 9.09 \\ 10.3 \\ 12.3 \\ 11.7 \\ 11.3 \\ 13.5 \\ 19.6 \\ 20.7 \\ 22.4 \\ 21.5 \\ 27 \\ 27.4 \\ 10.5 \\ 27 \\ 27.4 \\ 10.5 \\ 27 \\ 27.4 \\ 27 \\ 27.4 \\ 21.5 \\ 27 \\ 27 \\ 27 \\ 27.4 \\ 21.5 \\ 27 \\ 27 \\ 27 \\ 27 \\ 27 \\ 27 \\ 27 \\ 2$	$\begin{array}{c} 4 \\ 6 \\ 5 \\ 8 \\ 10 \\ 11 \\ 13 \\ 10 \\ 18 \\ 17 \\ 19 \\ 22 \\ 36 \\ 24 \\ 20 \\ 28 \end{array}$	$\begin{array}{c} 12.9\\ 12.2\\ 7.81\\ 9.3\\ 14.3\\ 15.7\\ 11.6\\ 20\\ 18.7\\ 18.8\\ 25.3\\ 32.7\\ 24\\ 22.5\\ 32.9\end{array}$
2000 2001 2002 2003 2004 2005 2006 2007 2008 2009 2010 2011 2011 2012 2013	36 42 54 63 81 84 110 111 144 189 198 245 242 274 279 340	$\begin{array}{c} 7.73\\ 7.55\\ 8.32\\ 9.75\\ 11.7\\ 10.9\\ 11.1\\ 10.2\\ 12.4\\ 15.7\\ 17.2\\ 20\\ 19.9\\ 23.4\\ 24.8\\ 29.6 \end{array}$	5 15 13 22 31 19 35 28 44 52 62 89 106 115 123 146	$\begin{array}{c} 3.05 \\ 7.08 \\ 5.28 \\ 9.36 \\ 12.4 \\ 7.09 \\ 10.1 \\ 6.62 \\ 9.54 \\ 10.4 \\ 12.1 \\ 15.4 \\ 17.8 \\ 20.3 \\ 21.5 \\ 25.6 \end{array}$	$\begin{array}{c} 8\\ 25\\ 22\\ 33\\ 31\\ 39\\ 52\\ 65\\ 65\\ 83\\ 118\\ 114\\ 120\\ 112\\ 139\\ 128\\ 152\\ \end{array}$	$\begin{array}{c} 5.84\\ 9.88\\ 7.86\\ 10.4\\ 9.09\\ 10.3\\ 12.3\\ 11.7\\ 11.3\\ 13.5\\ 19.6\\ 20.7\\ 22.4\\ 21.5\\ 27\\ 27.4\\ 31.1 \end{array}$	$\begin{array}{c} 4 \\ 6 \\ 5 \\ 8 \\ 10 \\ 11 \\ 13 \\ 10 \\ 18 \\ 17 \\ 19 \\ 22 \\ 36 \\ 24 \\ 20 \\ 28 \\ 42 \end{array}$	$\begin{array}{c} 12.9\\ 12.2\\ 7.81\\ 9.3\\ 14.3\\ 15.7\\ 11.6\\ 20\\ 18.7\\ 18.8\\ 25.3\\ 32.7\\ 24\\ 22.5\\ 32.9\\ 46.7 \end{array}$
2000 2001 2002 2003 2004 2005 2006 2007 2008 2009 2010 2011 2012	36 42 54 63 81 84 110 111 144 189 198 245 242 274 279	$\begin{array}{c} 7.73\\ 7.55\\ 8.32\\ 9.75\\ 11.7\\ 10.9\\ 11.1\\ 10.2\\ 12.4\\ 15.7\\ 17.2\\ 20\\ 19.9\\ 23.4\\ 24.8 \end{array}$	5 15 13 22 31 19 35 28 44 52 62 89 106 115 123	$\begin{array}{c} 3.05 \\ 7.08 \\ 5.28 \\ 9.36 \\ 12.4 \\ 7.09 \\ 10.1 \\ 6.62 \\ 9.54 \\ 10.4 \\ 12.1 \\ 15.4 \\ 17.8 \\ 20.3 \\ 21.5 \end{array}$	$\begin{array}{c} 8\\ 25\\ 22\\ 33\\ 31\\ 39\\ 52\\ 65\\ 65\\ 83\\ 118\\ 114\\ 120\\ 112\\ 139\\ 128\\ \end{array}$	$5.84 \\ 9.88 \\ 7.86 \\ 10.4 \\ 9.09 \\ 10.3 \\ 12.3 \\ 11.7 \\ 11.3 \\ 13.5 \\ 19.6 \\ 20.7 \\ 22.4 \\ 21.5 \\ 27 \\ 27.4 \\ 10.5 \\ 27 \\ 27.4 \\ 10.5 \\ 27 \\ 27.4 \\ 27 \\ 27.4 \\ 21.5 \\ 27 \\ 27 \\ 27 \\ 27.4 \\ 21.5 \\ 27 \\ 27 \\ 27 \\ 27 \\ 27 \\ 27 \\ 27 \\ 2$	$\begin{array}{c} 4 \\ 6 \\ 5 \\ 8 \\ 10 \\ 11 \\ 13 \\ 10 \\ 18 \\ 17 \\ 19 \\ 22 \\ 36 \\ 24 \\ 20 \\ 28 \end{array}$	$\begin{array}{c} 12.9\\ 12.2\\ 7.81\\ 9.3\\ 14.3\\ 15.7\\ 11.6\\ 20\\ 18.7\\ 18.8\\ 25.3\\ 32.7\\ 24\\ 22.5\\ 32.9\end{array}$

Appendix Table II: U.S. likely precision medicine (LPM) trials: cancer only (1995-2016):

	LPM	LPM Trials		M Trials
Phase 2 Clinical (includes Phase 2/Phase 3 trials)	1.478	1.503	3.120^{***}	3.049^{***}
	(1.129)	(1.127)	(0.484)	(0.484)
Phase 3 Clinical	15.967^{***}	16.119^{***}	12.922^{***}	12.847^{***}
	(1.887)	(1.877)	(0.932)	(0.928)
Trial site in US	3.902^{***}	4.208^{***}	3.946^{***}	4.209^{***}
	(1.067)	(1.073)	(0.473)	(0.473)
Public firm (lower bound)	-2.993^{**}		-6.125^{***}	
	(1.052)		(0.467)	
Public firm (upper bound)		-4.447***		-6.703***
		(1.074)		(0.460)
Constant	70.280***	70.194***	58.384^{***}	58.429^{***}
	(6.449)	(6.415)	(1.781)	(1.782)
Ν	2289	2289	12423	12423
R^2	0.303	0.306	0.192	0.195

Appendix Table III: Dependent variable: Trial duration in months (cancer trials only)

* p<0.05, ** p<0.01, *** p<0.001Sample includes all trials launched after 2000 with known end dates. Duration is winsorized to remove extreme outliers. All OLS models include year fixed effects, and robust standard errors.